

XPOD-S 3D Laser Full-Foot Scanner

Fast true 3D laser scan with color texture
Auto landmark, measurement, and analysis report
Custom shoes and orthotic insoles for foot clinics and retail stores

www.scanpod3d.com

XPOD-S is Smaller/Lighter/Prettier than UPOD-S. Open top scan.





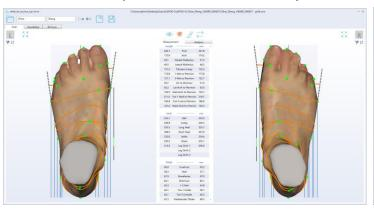
XPOD-S

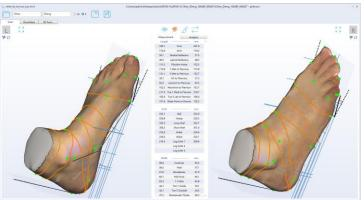


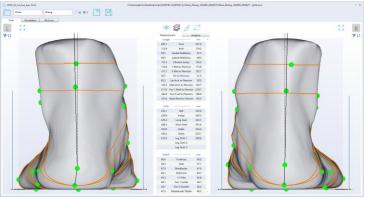


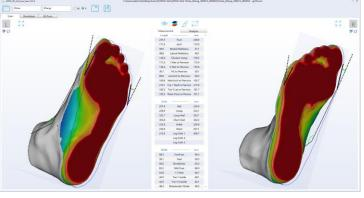
XPOD-S vs UPOD-S XPOD-S vs UPOD-S

XPOD Software improves on UPOD software (Same file formats)









Foot Length (mm)	Left 240.1	Right	- Heel Angle	Left 1 Inv	Right O			
Foot Width (mm)	96.9	95.2	Normal Mild	Moderate	Severe		Heel Angle	
Ball Girth (mm)	233.1	232.0	-	Left	Right			
Тое Туре	Egyptian	Egyptian	Arch Index	0.15 R	0.21 High		Arch Index	
Shoe Size (EU)	38.5	39.0			<u> </u>		R L	
Shoe Width (EU)	G	G		Left	Right	all of		P.
ABC)——E——	F	Hallux Angle Normal	15.8 Moderate	16.6 Severe	6	Hallux Angle L R	8

XPOD-S Hardware

- Full-foot 3D with color in non/semi/full-weight
- > Foam Impression scan
- ► High Speed 2.7s; Normal Speed 6.8s
- Minimum CPU i5-1240P 16G RAM Integrated GPU OK; Min 1080P display
- Software UI or Foot switch to activate scan
- Normal lighting, open top coverless scan
- Clean 3D mesh, +/- 1.0mm accuracy
- Scan Volume 330L X 130W X 115H mm
- Size: 475L X 255W X 216H mm
- Weight: 6.6Kg (14.5Lb)
- Load Capacity: 180 Kg (397Lb)
- Power adapter AC 100-240V; DC 12V/3A
- Customizable panels design and color
- CE/FDA/PSE certification/registration
- One-year limited warranty

XPOD Software

- Win10/11, doesn't support Win7/8
- Auto 30 Landmark and 43 Measurements
- Auto analysis for arch type, bunion, and heel angle
- > Mark landmarks on foot then drag points to match
- > PDF Foot report with manual annotations
- > User-editable report templates, sell your own brand
- User-define UI and icon color and your local language
- Shoe size/width output for US/UK/EU/CN/JP standards
- 3D format STL/WRL/OBJ/PLY, 2D format JPG/PNG, PDF report, CSV data file
- > FTP send order to shoe/insole fabrication
- User-define RX form for orthopedic shoe/insole
- Developers: CMD/EXE call scanner to receive dataintegration into your own CAD software and database
- Optional encrypt scanners to lock files
- Also support UPOD-S and UPOD-HD scanners

XPOD-S Laptop Configuration

- Scanner, USB Cable (two red plugs), Power Adapter, Foot Switch, and Side Standing Steps
- You supply: Laptop or desktop PC with monitor/keyboard/mouse.
- Optional: hard shell rolling case. Note shipping the scanner inside the case (adds more bulk) is more expensive than shipping with paper carton. And shipping the case separately is very expensive. All shipping is by air courier.







XPOD-S Pedestal Configuration

- Scanner, USB Cable (two red plugs), Power Adapter, Foot Switch, Side Standing Steps, and Pedestal Pedestal has VESA mounting holes for PC and monitor. Mini-PC to be mounted behind the monitor Pedestal is delivered disassembled to reduce shipping size. Weight is 5KG.
- You Supply: Mini-PC (Intel NUC 12th Gen or equivalent) and Touch Monitor (VESA mounting).
- Optional: We supply Mini-PC with Touch Monitor.





